THE WIMBERLEY





Elevation A



Elevation A (with stone)



Elevation A (Extended garage)

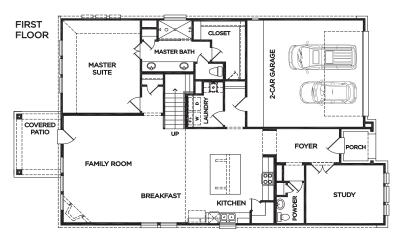


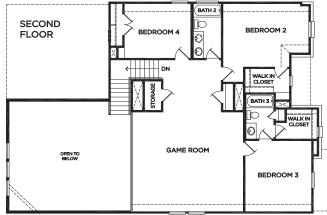
Elevation A (3-car garage)

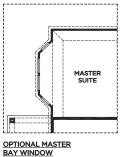
For more information, visit www.mckinleyhomeshouston.com



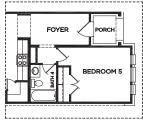




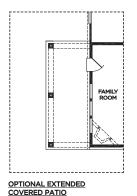


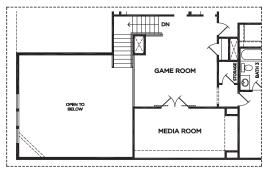




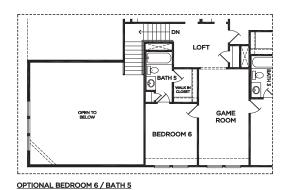


OPTIONAL BEDROOM 5 / BATH 4





OPTIONAL GAME ROOM / MEDIA ROOM



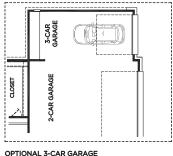
THE WIMBERLEY

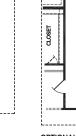
Approximate Square Footage: 2853

4 Bedrooms / 2.5 Baths

Optional Media Room

Optional 3-Car Garage





OPTIONAL 5 FT. EXTENDED GARAGE

For more information, visit www.mckinleyhomeshouston.com



