THE MARSHALL











Elevation A

Elevation A (with stone)

Elevation B

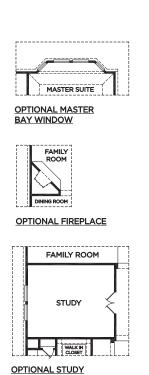
Elevation B (with stone)

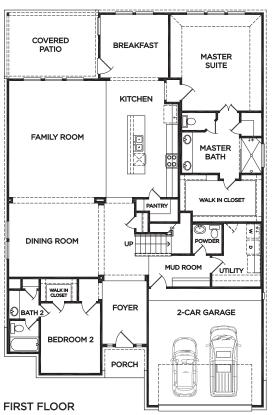
For more information, visit www.mckinleyhomeshouston.com





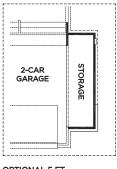


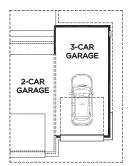






OPTIONAL SEPARATE MASTER BATH TUB & SHOWER





OPTIONAL 5 FT. **EXTENDED GARAGE**

OPTIONAL 3-CAR GARAGE



OPTIONAL BEDROOM 6

THE MARSHALL

Approximate Square Footage: 3626

5 Bedrooms / 4.5 Baths

Optional Bedroom 6 with Bath 5

Optional Study

Optional 3-Car Garage



For more information, visit www.mckinleyhomeshouston.com

